MidoNet and the Open vSwitch Datapath

Duarte Nunes duarte@midokura.com @duarte_nunes



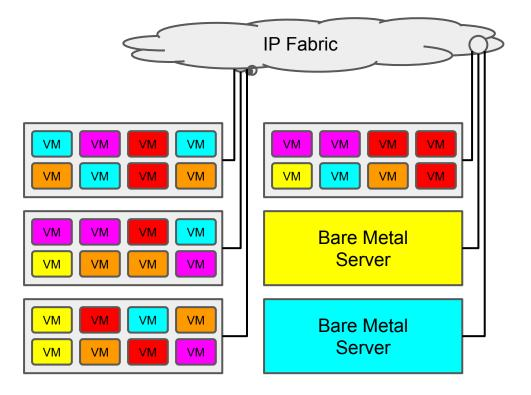
Agenda

• MidoNet

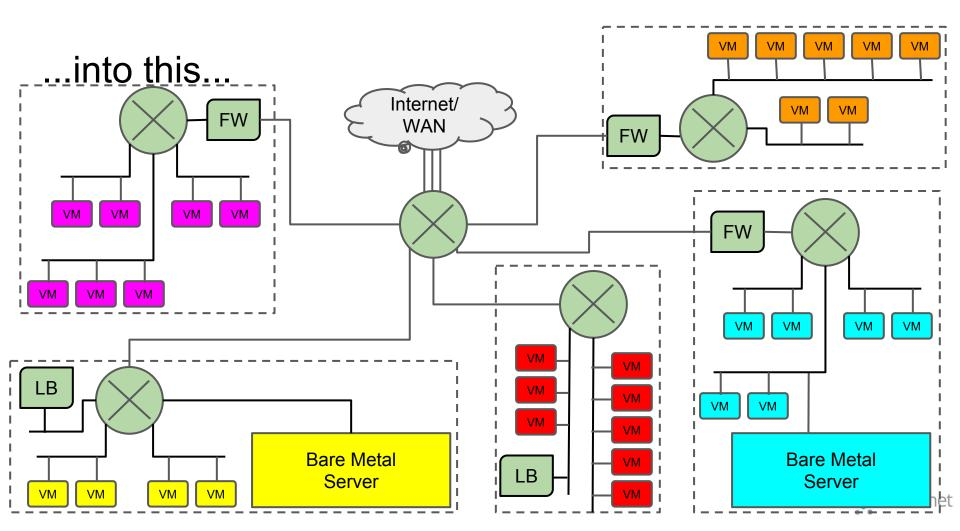
- Architecture
- Agent
- Distributed state
 - Device state
 - Flow state
- Relationship with datapath
 - Netlink library
 - Performance
 - Flow bookkeeping

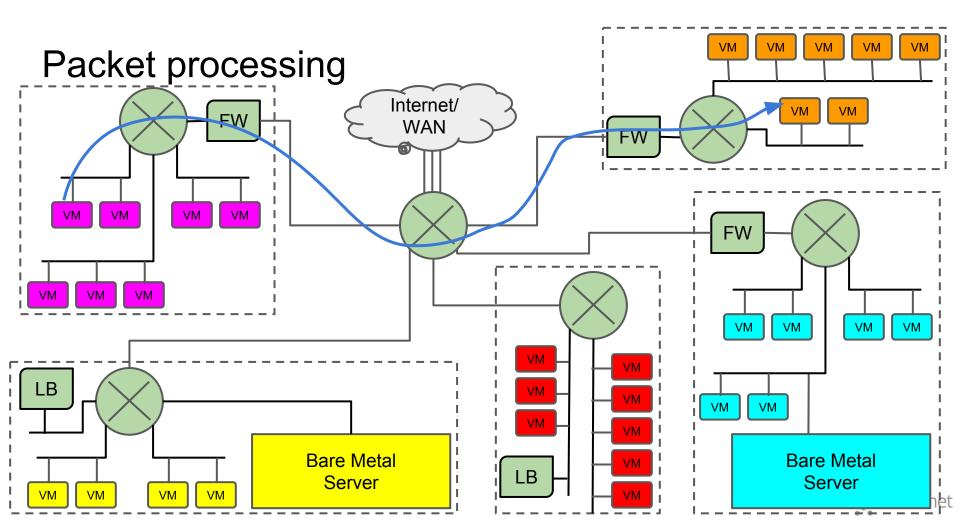


MidoNet transform this...

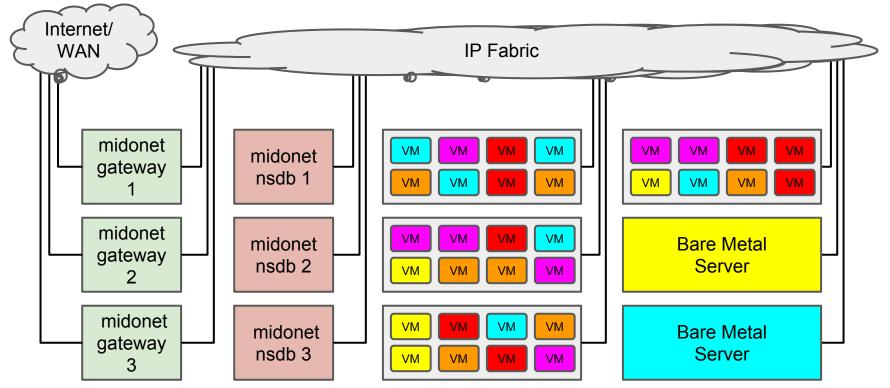








Physical view



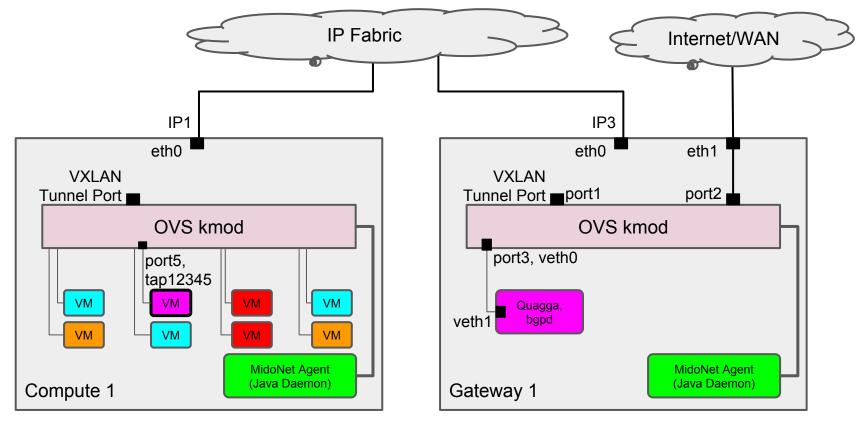


MidoNet

- Fully distributed architecture
- All traffic processed at the edges, i.e., where it ingresses the physical network
 - virtual devices become distributed
 - a packet can traverse a particular virtual device at any host in the cloud
 - distributed virtual bridges, routers, NATs, FWs, LBs, etc.
- No SPOF
- No middle boxes
- Horizontally scalable L2 and L3 Gateways



MidoNet Hosts

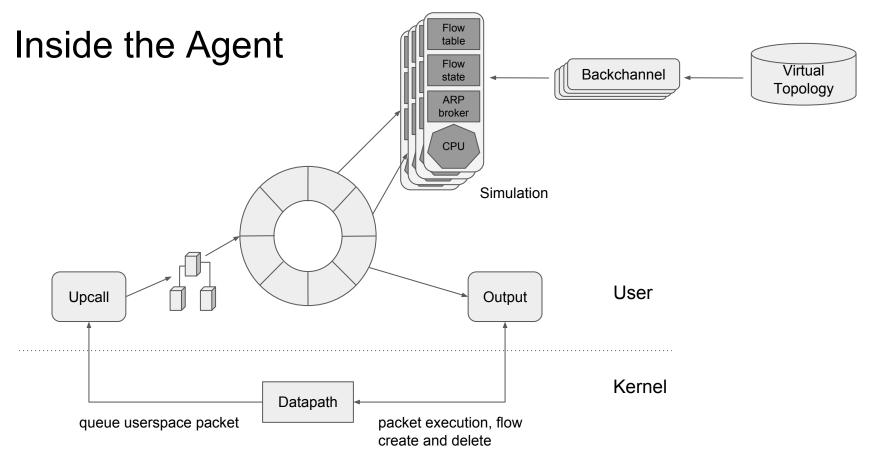




Flow computation and tunneling

- Flows are computed at the ingress host
 - by simulating a packet's path through the virtual topology
 - without fetching any information off-box (~99% of the time)
- Just-in-time flow computation
- If the egress port is on a different host, then the packet is tunneled
 - the tunnel key encodes the egress port
 - no computation is needed at the egress



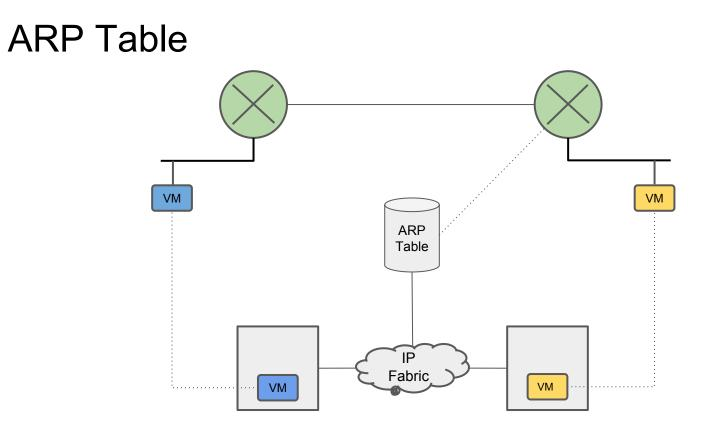




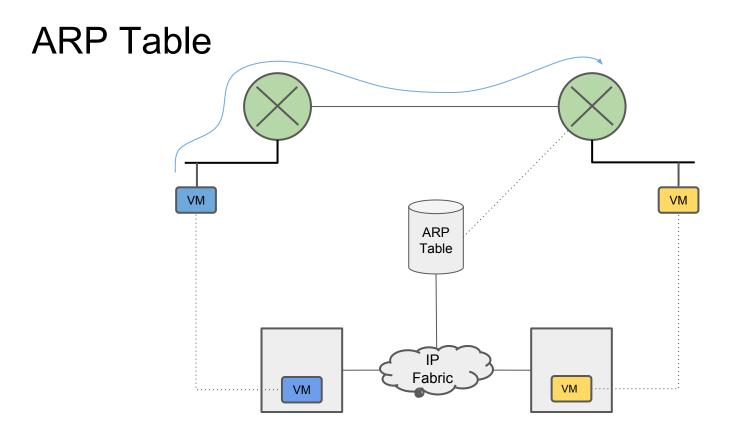
Device state

- ZooKeeper serves the virtual network topology
 - reliable subscription to topology changes
- Agents fetch, cache, and "watch" virtual devices on-demand to process packets
- Packets naturally traverse the same virtual device at *different* hosts
- This affects device state:
 - a virtual bridge learns a MAC-port mapping a host and needs to read it in other hosts
 - a virtual router emits an ARP request out of one host and receives the reply on another host
- Store device state tables (ARP, MAC-learning, routes) in ZooKeeper
 - interested agents subscribe to tables to get updates
 - \circ $\hfill the owner of an entry manages its lifecycle$
 - use ZK Ephemeral nodes so entries go away if a host fails

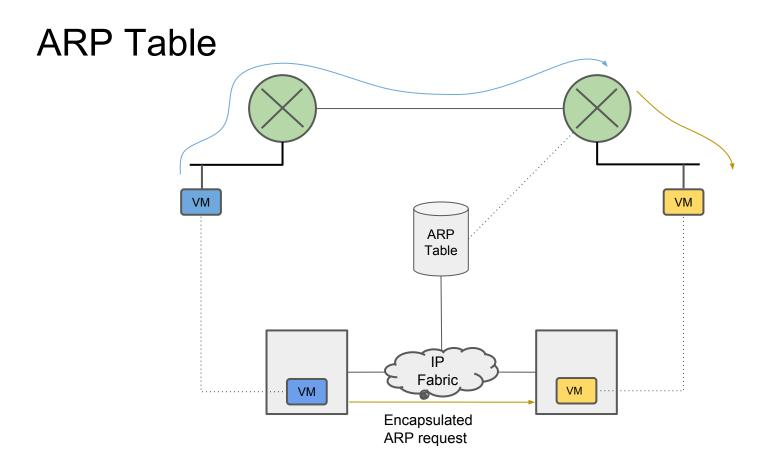




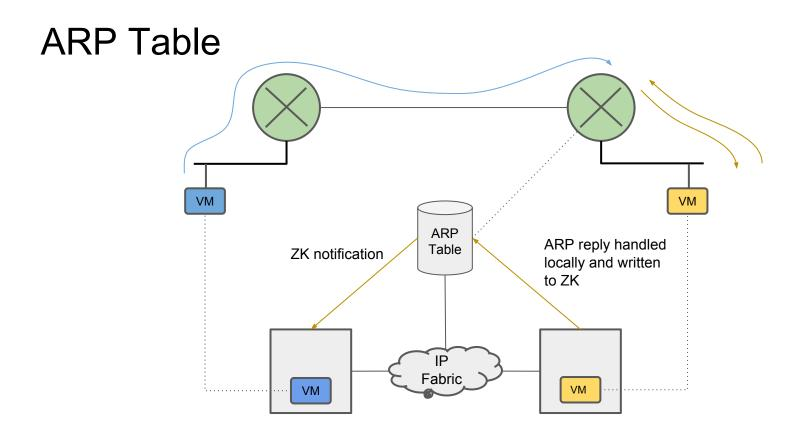




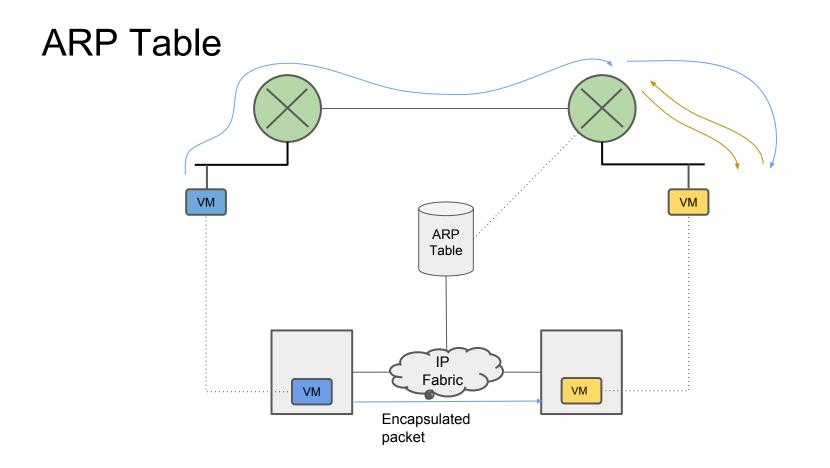












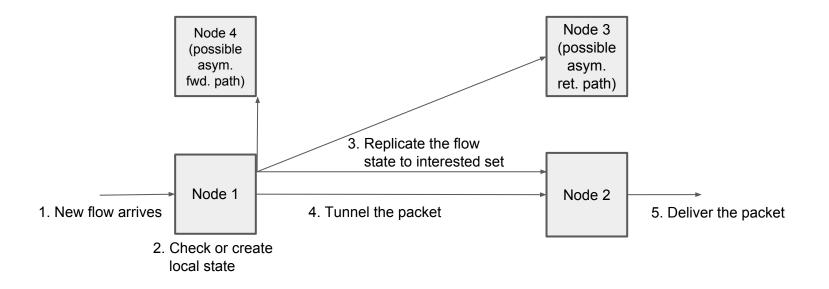


Flow state

- Per-flow L4 state, e.g. connection tracking or NAT
- Forward and return flows are typically handled by different hosts
 - \circ thus, they need to share state
- Tricky to leverage megaflows
 - o agent needs to generate this state, replicate it

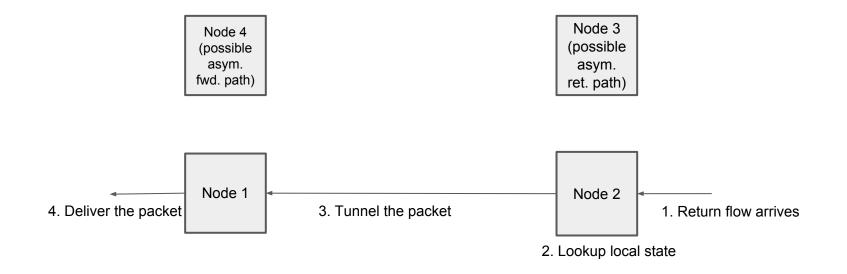


Sharing state - Peer-to-peer handoff



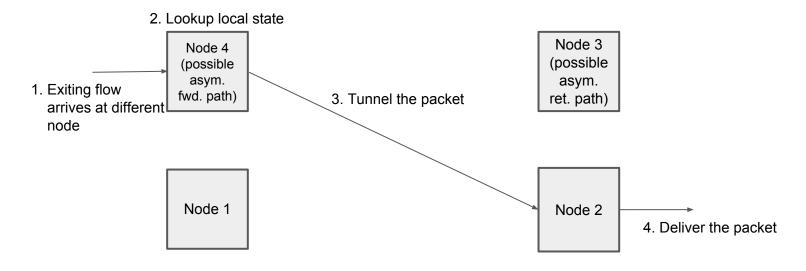


Sharing state - Peer-to-peer handoff





Sharing state - Peer-to-peer handoff



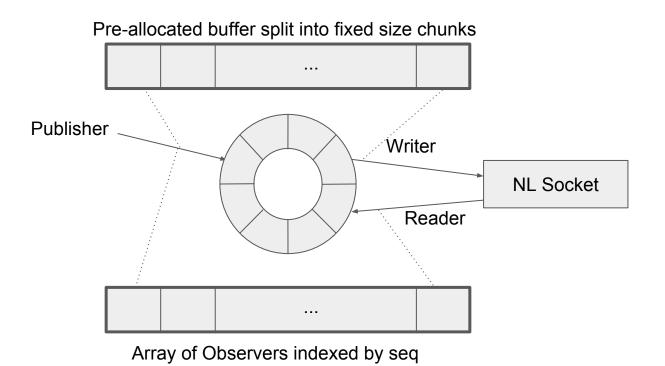


Netlink requests

- JVM netlink library, implements rtnetlink and odp
- Replies and notifications are modeled as asynchronous, observable streams
- A simulation entails packet execution, and flow create and delete operations
- Flow create
 - optimistic, not ack'ed or echo'ed
 - errors are ignored
 - may result in duplicates
- Flow delete
 - echo'd to get stats



NetlinkRequestBroker





Performance

- Packet Execution
 - 2.747 ± 0.241 us/op
- Flow creation
 - 5.476 ± 0.356 us/op
- Concurrent flow creation (2 threads)
 - 24.960 ± 2.138 us/op
 - \circ ouch
- Flow creation + deletion
 - 11.873 ± 1.321 us/op
 - 88k ops/s
- Flow creation + deletion through broker
 - 12.380 ± 1.449 us/op

CPU:	Intel(R) Xeon(R) @ 2.40GHz
Number of CPUs:	16
Threads per core:	2
Cores per socket:	4
Sockets:	2
NUMA node(s):	2
L1 cache:	128K
L2 cache:	1MB
L3 cache:	12MB
System memory:	24GB



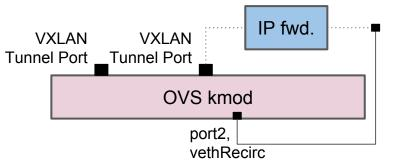
Flow bookkeeping

- All flows have a hard time expiration
 - also important for the distributed flow state mechanism
- No idle expiration
 - flow gets would be too costly
- Invalidations
 - all flows are indexed by the set of tags applied during their simulation
 - \circ $\,$ e.g., the ID of each traversed device is a tag $\,$
 - \circ $\$ this allows flows to be removed upon virtual topology changes



Some tricks

- Megaflow bypass by setting a bit in the tunnel key
 - \circ \quad Force packet into userspace for flow tracing
- Double encapsulation for overlay tunnels





Conntrack?

- Synchronize conntrack state
 - How? How often?
 - Will the state be available to the egress host when simulating the return flow?
- Confine flow state to the compute host
 - Same host must process forward and return flows
 - This means doing a simulation in the gateway and re-doing it in the compute
 - More load on computes
 - SPoF



Questions?



Thank you!

